



### Where innovation meets everyday excellence

New era of passenger transport. For over three decades, the Transporter Shuttle has been the gold standard in professional and private passenger mobility. Now the 7th generation redefines what's possible in one iconic package.

Whether you're running a business, managing a fleet, or transporting family and friends in comfort, the new Transporter Shuttle is designed to move people—and expectations.

Power meets possibility. Choose from a fully electric model for zero-emission driving, a plug-in hybrid for added range (coming in 2026), or refined diesel engines for long-distance reliability. Each option is engineered to provide a smooth, confident ride, whether you're navigating city streets or cruising the motorway.

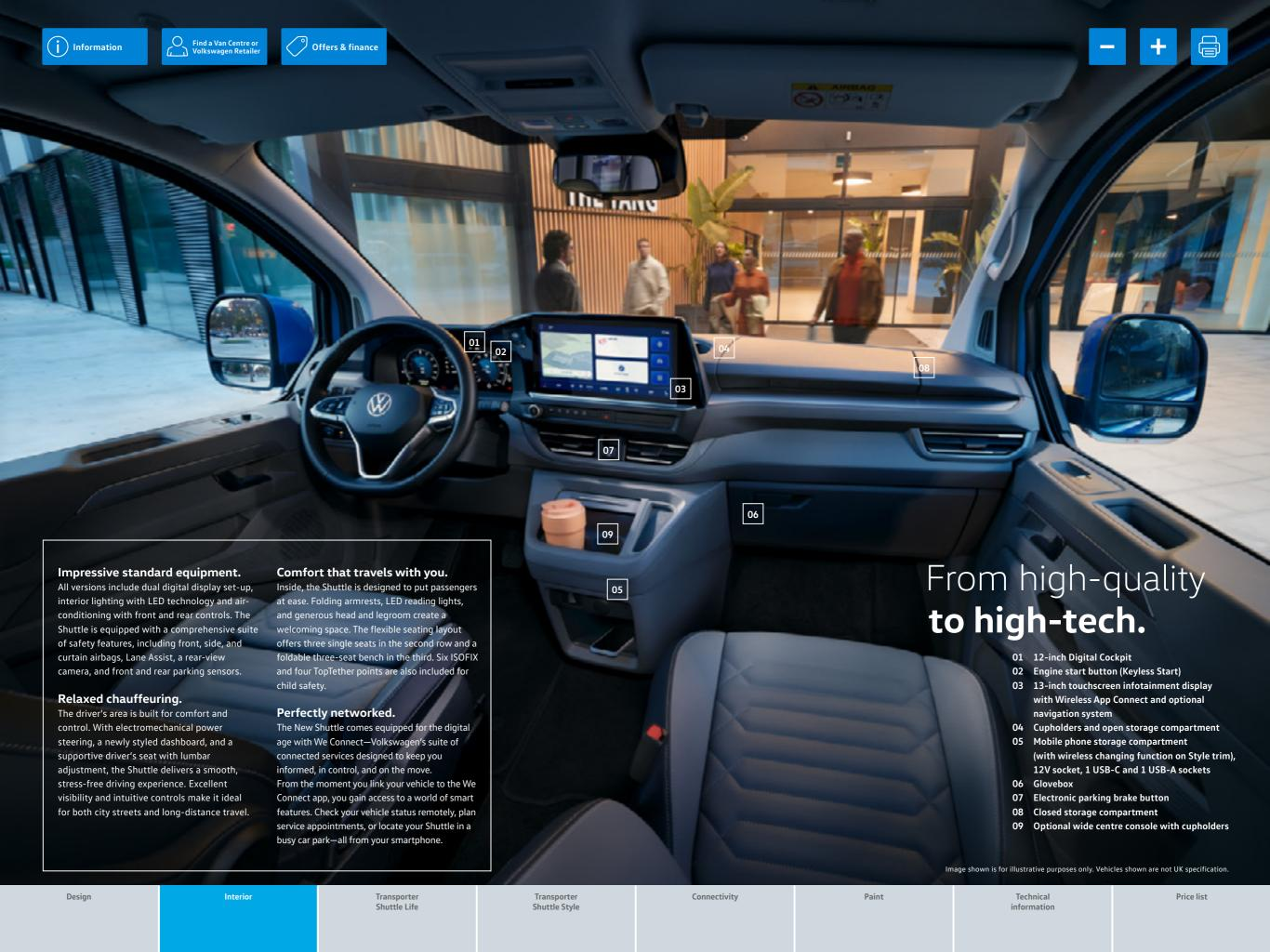
Style That Moves You. Outside, a bold new grille, LED headlights and rear lights, and a refreshed colour range give the Shuttle a modern, confident look. Inside, the Shuttle is a masterclass in intelligent design with space for up to nine passengers. Two wheelbase options allow for even greater flexibility, ensuring there's a Shuttle for every journey.

Technology that works with you. Step inside and you'll find a cabin packed with intelligent features. The digital cockpit includes a crisp 12-inch display, while the 13-inch infotainment system offers seamless smartphone connectivity. Passengers benefit from rear USB-C ports and enhanced climate control, making every journey more enjoyable.

Safety Comes Standard. Volkswagen's latest driver assistance systems are designed to keep you and your passengers safe. Front Assist, City Emergency Braking, Rear View Camera and side airbags are all included as standard. For added confidence, optional features like Park Assist and 360° Area View Camera provide extra support in busy or complex driving environments.

Image shown is for illustrative purposes only. Vehicles shown are not UK specification.

Design Paint Technical Price list Transporter Connectivity Shuttle Life Shuttle Style information

















#### **Shuttle Life**

# From everyday to everywhere.

### Highlights of the Shuttle Life

- · Cruise Control with predictive speed limiter
- Front and rear parking sensors, with rear view camera
- Automatic air conditioning in the cab with manual conditioning in the rear, including control panel in the roof lining
- Anti-theft alarm system with interior monitoring and towing protection
- Driver and front passenger seats with manual height adjustment, lumbar support, and armrests
- Eight-seat configuration with durable 'Life' fabric upholstery and ISOFIX child seat anchors
- · Rubber floor covering in cab and passenger compartment for easy cleaning
- · Electrically adjustable and heated exterior mirrors with body-coloured door handles
- LED headlights with separate LED daytime running lights and LED rear combination lamps
- · Sliding doors on both sides and wide-opening tailgate for flexible access



 $Images\ shown\ are\ for\ illustrative\ purposes\ only.\ Vehicles\ shown\ are\ not\ UK\ specification.$ 













### Standard equipment of the Shuttle Life.

Exterior features
.ED headlights with seperate LED daytime running lights
High-beam control
ED rear combination lamps
Body-coloured bumpers in front and rear
Black painted exterior mirror housings and body-coloured door handle
Power-adjustable and separately heated exterior mirrors
aminated windshield made of heat-reflecting glass
Fixed side window in load/passenger compartment, left
Fixed side window in load/passenger compartment, right
Heat-reflecting side window glass
Rear tailgate
Heated rear window
Rear window wiper with washer system
Sliding doors on driver side and front passenger side
Wheels
L6" "Montreal" alloy wheels in Silver
Anti-theft wheel bolts
Tyres 215 / 65 R16 C 109 T
Steel spare wheel 215 / 65 R16 C maximum speed 120 km / h,

without tyre pressure sensor, with jack; for 4Motion engines

Temporary spare wheel 155 / 70 R17 with jack

Mud flaps in front and rear

### Cockpit Seat trim covers in fabric 'Life' 2 single seats in front 4-way head restraints, adjustable in height and tilt Manually adjustable 2-way lumbar support for drivers seat Armrests for both front seats 3 single seats in 2nd row (fold & tumble ) 3 passenger bench 3rd row (foldin g backrest) 6x ISOFIX and 4x TopTether Leatherette-wrapped multi-function steering wheel Gear lever in leatherette (for manual engines) Black Illuminated plastic scuff plate in cab Narrow centre console with cup holder and compartment f mobile phone Overhead storage compartment LED light units for cab and passenger compartment Climatronic in front, and manual multi-zone controls in the Illuminated glove compartment with soft-closing lid Illuminated, black plastic scuff plate on sliding door Dimming breakaway interior rearview mirror Rubber floor covering in cab and passenger/load compartment

	Passenger compartment
	2 LED lights in roof of passenger compartment
	12-V outlet on D-pillar at the bottom, rear right
•	Grab handle on driver and passenger side, and on B-pillar in passenger compartment
	Molded headliner, woven, in passenger compartment
ch seat	Infotainment and technology
	12-inch digital drivers display
	13-inch touchscreen infotainment display with Wireless App Connect and DAB radio
for	5G modem
	10 loudspeakers: 2x dashboard, 2x cab doors, 2x roof in 2nd row of seats, 4x side trim panels in 3rd row of seats
	7x USB sockets in cab and 6x USB sockets in passenger compartment
e rear	

### Safety and driver assistance Parking sensors front and rear Rear view camera Dynamic Road Sign Display and wrong-way driver warning Front collision warning with braking Lane Assist Anti-theft alarm system, interior monitoring, backup horn, and towing protection Keyless Start with SAFELOCK Driver and front passenger airbags with front passenger airbag deactivation Side airbags and curtain airbags in cab and curtain airbags in passenger compartment Cruise control system with predictive speed limiter eCall Emergency call system Double-sound horn Electronic Stability Control (ESC) Preparation for alcohol ignition interlock Lashing rings for load restraint system 12-pin terminal block 55L Fuel Tank Alternator 230 A

AGM vehicle battery 80 Ah

5+ Promise\*

<sup>\*</sup>T&Cs: For diesel and eHybrid models, covers first 5 consecutive services, limited to 5 x Oil & Inspection Service, 5 x Pollen filters, 3 x MOTs. For electric models, covers first 3 consecutive services services and tear, is excluded. Warranty: earlier of 5 years or 124,000 miles. Servicing must be carried out in line with the requirements of the service schedule and all servicing and warranty work must be carried out at a Volkswagen Commercial Vehicle Authorised Repairer. Warranty period for components subject to wear and tear, mechanical adjustments (6 months/6,500 miles) and windscreen (1 month/600 miles). Roadside assistance: excludes costs of parts, garage, labour or other costs in excess of specified limits. Other limitations & exclusions apply. See Roadside Assistance Handbook for full details https://www.volkswagen-vans.co.uk/idhub/content/dam/onehub\_nfz/importers/gb/downloads/roadside\_assistance\_handbook.pdf. Servicing & MOTs administered by Volkswagen Commercial Vehicle Financial Services. Warranty administered by Volkswagen Commercial Vehicle Financial Vehicle Financial Services. Warranty administered by Volkswagen Commercial Vehicle Financial Vehicle F













### **Shuttle Style**

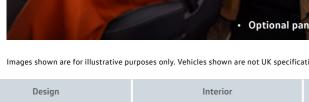
### From comfortable to inspiring.

### Highlights of the Shuttle Style

- Carpeting in the cab and passenger compartment
- 17" "Le Mans" alloy wheels in Silver
- · IQ.Light LED Matrix headlights with Dynamic Light Assist
- Sliding doors with electric closing aid on both sides
- · Privacy glass in rear
- Heated front seats with 'Style' leatherette upholstery
- · Illuminated metal scuff plates and ambient footwell lighting
- · 3-zone automatic climate control with digital rear panel
- · Wireless smartphone charging
- Keyless Access











Transporter Shuttle Life Connectivity Paint Technical Price list information













### Standard equipment of the Style (in addition to Life).

#### **Exterior features**

IQ Light LED Matrix headlamps with coming home and leaving function
Advanced high-beam control Dynamic Light Assist

LED rear lights with exclusive light signature

Body-coloured exterior mirror housings and door handles

Exterior mirrors, power-adjustable, heated and power-folding with puddle lighting

Heat-reflecting glass in front side windows, privacy glass in rear side windows and rear window

Heated windscreen

Sliding doors on drivers side and front passenger side with electric closing aid

#### Wheels

17" "Le Mans" alloy wheels in Silver Tyres 215/60 R17 C 109/107 T

#### Cockpit

Seat trim covers in leatherette "Style"

Heated seats, individually controllable

Manually adjustable lumbar support in front seats

Grab handle on passenger side, A-pillar

Illuminated metal scuff plate in cab

Footwell lighting in cab

Selector lever for automatic transmission on steering wheel

3-zone automatic air conditioning system with digital control panel in passenger compartment

Carpet floor covering in cab and passenger compartment

#### Passenger compartment

Sunshades on side windows of sliding doors in 2nd row passenger compartment

Metal scuff plate on sliding door, illuminated

#### Infotainment and technology

Wireless mobile phone charging

#### Safety and driver assistance

Keyless Access, with SAFELOCK

Electric auxiliary heater (for vehicles with diesel engines)

Washer fluid level indicator





Detailed information regarding tyre efficiency labelling and technical specifications on all potential tyre fitments can be found by visiting the Volkswagen Commercial Vehicles online car configurator at www.volkswagen-vans.co.uk/en/configurator.html















### We Connect and We Connect Plus.

### Your vehicle's technology, at your fingertips.

With Volkswagen We Connect<sup>1</sup> driving will now be even more digital. The We Connect<sup>1</sup> App connects your smartphone to the vehicle with an integrated eSIM card. To take advantage of these exclusive services, you can register today with the We Connect<sup>1</sup> Portal. Once your vehicle has been activated, you can access the full range of Mobile Online Services.

### We Connect functionality



#### **BREAKDOWN CALL**

In the event of a breakdown, we get to your location quickly. With 'Breakdown Call', you can call for breakdown assistance from your vehicle with the press of a button. The system will send your location and vehicle information directly to the AA Call Centre.



#### **PARKING POSITION**

The 'Parking Position' Service shows you where your car is located. If necessary, it can also show you the fastest way of getting to it.



#### **SERVICE SCHEDULING\***

With 'Service Scheduling\*', your vehicle can automatically request a maintenance appointment when a warning light appears—helping you quickly find and book with a nearby Volkswagen Service Partner, saving time and keeping your Shuttle running smoothly.



#### **EMERGENCY CALL SERVICE**

In the event of a serious accident, you can press the 'eCall' button to speak to the emergency services who will automatically dispatch help to your exact location or, in the event your vehicle is involved in an accident, they will contact you and will automatically dispatch help if you are not able to respond.



#### **LOCK & UNLOCK**

**'Lock & Unlock'** allows you to control the central locking system of your vehicle – using your smartphone, you can conveniently lock and unlock the doors and luggage compartment.



#### **DEPARTURE TIMES (EV AND EHYBRID)**

In a plug in battery electric or eHybrid vehicle you can set 'Departure times' to ensure your vehicle is charged and air conditioned shortly before departure. Air conditioning can be personalised remotely and you can stop and start charging all through the We Connect app.





1 To use We Connect services, you need a Volkswagen ID user account and must log in to We Connect with your user name and password. A separate We Connect contract or We Connect Plus contract will also need to be made online with Volkswagen AG. Free of charge contract term limited to 10 years, thereafter renewable free of charge and only limited in time to the reasonable technical provision. The contract can be terminated monthly. 2 Free of charge for the first three years when ordered with navigation system. There is an extra charge in the event of renewal once the free period has expired. Service scheduling \*- only active warnings but no recurring service events or upcoming inspections are sent to the authorised workshop.















### We Connect.

### Your vehicle's technology, at your fingertips.

We Connect <sup>1</sup>	We Con
Automatic Accident Notification	Online Ma
Breakdown call	Online po
Charging (EV)	Online Ro
Departure times (EV and eHybrid)	Online Ro
Digital owner's manual	Online Tra
eCall Emergency System	Traffic ha
Emergency Call	Weather
Lock & unlock function	
Online voice control	
Over-the-Air Update	
Parking Position	
Plug & Charge (EV)	
Service Scheduling*	
Vehicle Health Report	
Vehicle Status	

We Connect Plus <sup>1,2</sup>
Online Map Update <sup>3</sup>
Online point-of-interest search
Online Route Calculation <sup>3</sup>
Online Route Search
Online Traffic Information <sup>3</sup>
Traffic hazard alert



	Life	Style
We Connect Plus – One year subscription	Standard <sup>1</sup>	Standard <sup>1</sup>
We Connect Plus – Three year's subscription	Optional with Discover Media Navigation	Optional with Discover Media Navigation

1 To use We Connect services, you need a Volkswagen ID user account and must log in to We Connect with your user name and password. A separate We Connect ern limited to 10 years, thereafter renewable free of charge and only limited in time to the reasonable technical provision. The contract can be terminated monthly. 2 Free of charge for the first three years when ordered with navigation system. There is an extra charge in the event of renewal once the free period has expired. Service scheduling \* - only active warnings but no recurring service events or upcoming inspections are sent to the authorised workshop.













## Paint Solid







01





Please check details and availability with your Volkswagen Van Centre at the time of ordering. Screen representations do not allow exact reproduction of paint colours.

● Standard ● Optional at extra cost — Not available

 $Images\ shown\ are\ for\ illustrative\ purposes\ only.\ Vehicles\ shown\ are\ not\ UK\ specification.$ 













### **Paint**

### Metallic











Pai	nt finishes	Life	Style
Мe	tallic paint finishes		
05	Graphite Dust Metallic	•	•
06	Light Grey Metallic	•	•
07	Warm Green Metallic	•	•
80	Mid Blue Metallic	•	•
09	Midnight Black Metallic	•	•

Images shown are for illustrative purposes only. Vehicles shown are not UK specification.

Please check details and availability with your Volkswagen Van Centre at the time of ordering. Screen representations do not allow exact reproduction of paint colours.

Design

● Standard ● Optional at extra cost — Not available

Interior

Transporter Shuttle Life

Transporter Shuttle Style

Connectivity

Technical information Price list











### Engine & gearbox data

Engine specifications	2.0 TDI 110PS	2.0 TDI 150PS	2.0 TDI 170PS		
Engine type	Diesel, transverse, water-cooled, in-line, variable turbine geometry turbocharger with intercooler	Diesel, transverse, water-cooled, in-line, variable turbine geometry turbocharger with intercooler	Diesel, transverse, water-cooled, in-line, variable turbine geometry turbocharger with intercooler		
Mixture preparation/injection method	Common-rail, direct injection	Common-rail, direct injection	Common-rail, direct injection		
EU exhaust emission standard	Euro 6e EB	Euro 6e EB	Euro 6e EB		
Number of cylinders	4	4	4		
Cubic capacity	1,996сс	1,996cc	1,996cc		
Output, PS at rpm	TBC	TBC	TBC		
Torque, max. Nm at rpm	310 at 1,500-2,250	360 at 1,500-2,500	390 at 1,750-2,500		
Fuel tank capacity	55 litre	55 litre	55 litre		
AdBlue® capacity	20 litre	20 litre	20 litre		
1-speed automatic	-	-	-		
6-speed manual gearbox	•	•	-		
8-speed automatic gearbox	-	0	•		
Front-wheel drive	•	•	•		
4MOTION all-wheel drive	-	0	-		
Alternator	230 A	230 A	230 A		
Battery	80 Ah	80 Ah	80 Ah		

• Standard O Available - Not available



Paint













### **Charging** data

Charging	Socket	Charge time approx.*
AC current – Domestic 3 pin socket (up to 2.3kW)	Type 2	31.4 hours 0-100%
AC current – Home wallbox or public charger (up to 7.4kW)	Type 2	9.8 hours 0-100%
AC current – Public charger (up to 11kW)	Type 2	6.6 hours 0-100%
DC current – Rapid charger (up to 125kW)	CCS	39.4 minutes 10-80%







#### **Charging Made Easy**

Your e-Transporter comes equipped with a 5-metre Type 2 charging cable as standard, capable of charging at speeds of up to 11kW AC—perfect for convenient top-ups at home, work, or public charging points.

#### Keep Your EV Running Smoothly

Electric vehicles are generally lower maintenance, but regular servicing is key to performance and safety. For the Volkswagen e-Transporter, service is required every 24 months—making it a smart, efficient choice for you and your business.

#### Peace of Mind, Built In

Like most things in life, electric vehicle batteries are subject to natural wear and tear. That's why every all-electric or hybrid Volkswagen comes with an EV battery warranty—covering up to 8 years or 100,000 miles (whichever comes first) from first registration. This guarantees your battery retains at least 70% of its original capacity, and the warranty is fully transferable to future owners.

#### 1-Pedal Drive experience

Experience smoother, more intuitive driving with 1-Pedal Drive. This intelligent feature allows you to accelerate and decelerate using just the accelerator pedal—lifting your foot slows the vehicle down smoothly, even bringing it to a complete stop in certain conditions. It's ideal for stop-start traffic and urban driving, helping reduce fatigue while also enhancing energy recovery through regenerative braking.

#### **Comfort That Fits Your Schedule**

With scheduled departure times, your e-Transporter can prepare itself while it's plugged in—warming or cooling the cabin and battery so it's just right when you're ready to go. You can set up to two departure times per day, for each day of the week, using the infotainment system or the Volkswagen app. It's a simple way to make every journey more comfortable and convenient.

\*Charging times may vary depending on factors such as ambient temperature, the age and condition of the battery, the type of charger used, and the vehicle's current charge level. Quoted charging speeds are based on optimal conditions.

Design	Interior	Transporter Shuttle Life	Transporter Shuttle Style	Connectivity	Paint	Technical information	Price list













### Consumption, performance and emissions

	RDE2 Compliant	Combined CO <sub>2</sub> emissions, g/km <sup>1</sup> , Max. (worst case) Combined CO <sub>2</sub> emissions, g/km <sup>1</sup> , Min. (best case)	Combined fuel consumption mpg¹, Min. (worst case) Combined fuel consumption mpg¹, Max. (best case)	Combined fuel consumption (ltr/100 km) <sup>1</sup> , Max. (worst case) Combined fuel consumption (ltr/100 km) <sup>1</sup> , Min. (best case)	Acceleration, secs 0 - 62 mph	speed, re law		Maximum power, PS	Combined CO <sub>2</sub> emissions, g/km <sup>1</sup> ,	Combined Energy Consumption <sup>1</sup> miles/kWh	Combined Electric Range, miles (WLTP)	City Electric Range, miles/km (WLTP)¹	Acceleration, secs 0 - 62 mph	Top speed, mph (where law permits)
TDI Shuttle Life short wheelbase							Electric Shuttle Life short wheelbase							
110PS 2.0 TDI 6-Speed Manual	Yes	207 - 190	35.8 - 39.2	7.9 - 7.2	16.9	96	136PS 65 kWh Electric 1-Speed Automatic	136	0	2.7	194	250.4 (403)	12.8	70
150PS 2.0 TDI 8-Speed Automatic	Yes	224 - 207	33.2 - 35.8	8.5 - 7.9	14.7	109	218PS 65 kWh Electric 1-Speed Automatic	218	0	2.5	186	257.2 (414)	8.6	93
170PS 2.0 TDI 8-Speed Automatic	Yes	224 - 207	33.2 - 35.8	8.5 - 7.9	14.0	109								
							Electric Shuttle Life long wheelbase							
TDI Shuttle Life long wheelbase							136PS 65 kWh Electric 1-Speed Automatic	136	0	2.6	192	246.7 (397)	12.8	70
150PS 2.0 TDI 8-Speed Automatic	Yes	226 - 209	32.8 - 35.3	8.6 - 8.0	14.7	109	218PS 65 kWh Electric 1-Speed Automatic	218	0	2.5	185	253.5 (408)	8.6	93
170PS 2.0 TDI 8-Speed Automatic	Yes	226 - 209	32.8 - 35.3	8.6 - 8.0	14.0	109								
							Electric Shuttle Style short wheelbase							
TDI Shuttle Style short wheelbase							218PS 65 kWh Electric 1-Speed Automatic	218	0	2.5	186	256.6 (413)	8.6	93
150PS 2.0 TDI 8-Speed Automatic	Yes	224 - 207	33.2 - 35.8	8.5 - 7.9	14.7	109	286PS 65 kWh Electric 1-Speed Automatic	286	0	2.5	186	256.6 (413)	7.4	93
170PS 2.0 TDI 8-Speed Automatic	Yes	224 - 206	33.2 - 35.8	8.5 - 7.9	14.0	109								
							Electric Shuttle Style long wheelbase							
TDI Shuttle Style long wheelbase							218PS 65 kWh Electric 1-Speed Automatic	218	0	2.5	184	252.9 (407)	8.6	93
150PS 2.0 TDI 8-Speed Automatic	Yes	225 - 209	32.8 - 35.3	8.6 - 8	14.7	109	286PS 65 kWh Electric 1-Speed Automatic	286	0	2.5	184	252.9 (407)	7.4	93
170PS 2.0 TDI 8-Speed Automatic	Yes	226 - 208	32.8 - 35.8	8.6 - 7.9	14.0	109								















### Weights

RDE2 Compliant	Gross vehicle weight, kg	Axle load limit, front/rear, kg	Trailer weight braked 12%¹/unbraked, kg	Gross train weight, kg	Unladen weight², kg	Payload³, kg
Yes	3,100	TBC / TBC	2,000 / 750	5,100	2,284	816
Yes	3,165	TBC / TBC	2,500 / 750	5,665	2,321	844
Yes	3,165	TBC / TBC	2,500 / 750	5,665	2,321	844
Yes	3,225	TBC / TBC	2,500 / 750	5,725	2,368	857
Yes	3,225	TBC / TBC	2,500 / 750	5,725	2,368	857
Yes	3,165	TBC / TBC	2,500 / 750	5,665	2,325	840
Yes	3,165	TBC / TBC	2,500 / 750	5,665	2,325	840
Yes	3,225	TBC / TBC	2,500 / 750	5,725	2,372	853
Yes	3,225	TBC / TBC	2,500 / 750	5,725	2,372	853
	Yes	Yes       3,100         Yes       3,165         Yes       3,165         Yes       3,225         Yes       3,225         Yes       3,165         Yes       3,165         Yes       3,165	Yes       3,100       TBC / TBC         Yes       3,165       TBC / TBC         Yes       3,165       TBC / TBC         Yes       3,225       TBC / TBC         Yes       3,165       TBC / TBC         Yes       3,165       TBC / TBC         Yes       3,165       TBC / TBC         Yes       3,225       TBC / TBC	Yes       3,100       TBC / TBC       2,000 / 750         Yes       3,165       TBC / TBC       2,500 / 750         Yes       3,165       TBC / TBC       2,500 / 750         Yes       3,225       TBC / TBC       2,500 / 750         Yes       3,225       TBC / TBC       2,500 / 750         Yes       3,165       TBC / TBC       2,500 / 750         Yes       3,165       TBC / TBC       2,500 / 750         Yes       3,225       TBC / TBC       2,500 / 750	Yes       3,100       TBC / TBC       2,000 / 750       5,100         Yes       3,165       TBC / TBC       2,500 / 750       5,665         Yes       3,165       TBC / TBC       2,500 / 750       5,665         Yes       3,225       TBC / TBC       2,500 / 750       5,725         Yes       3,225       TBC / TBC       2,500 / 750       5,725         Yes       3,165       TBC / TBC       2,500 / 750       5,665         Yes       3,165       TBC / TBC       2,500 / 750       5,665         Yes       3,225       TBC / TBC       2,500 / 750       5,665	Yes       3,100       TBC / TBC       2,000 / 750       5,100       2,284         Yes       3,165       TBC / TBC       2,500 / 750       5,665       2,321         Yes       3,165       TBC / TBC       2,500 / 750       5,665       2,321         Yes       3,225       TBC / TBC       2,500 / 750       5,725       2,368         Yes       3,165       TBC / TBC       2,500 / 750       5,665       2,325         Yes       3,165       TBC / TBC       2,500 / 750       5,665       2,325         Yes       3,165       TBC / TBC       2,500 / 750       5,665       2,325         Yes       3,165       TBC / TBC       2,500 / 750       5,665       2,325         Yes       3,165       TBC / TBC       2,500 / 750       5,665       2,325

RDE2 refers to Real Driving Emissions Step 2.

Design	Interior	Transporter Shuttle Life	Transporter Shuttle Style	Connectivity	Paint	Technical information	Price list

<sup>1</sup> Maximum combination weight (vehicle plus trailer load) applies. Maximum gross vehicle weight will vary depending on a number of factors, including optional features, accessories fitted, engine selection and vehicle load. Maximum combination weight and, therefore, maximum gross trailer load is dependent on maximum gross vehicle weight and will vary. Please consult your authorised Volkswagen Van Centre for further information.

 $<sup>2\;</sup>$  Unladen weight includes approximately 90% fuel load and 75kg for driver.

<sup>3</sup> Payload = gross vehicle weight minus unladen weight. Quoted weights are for vehicles with standard specification. Unladen weight and payload may be influenced by trimline, factory options and Van Centre fitted accessories.













### Weights (continued)

Engine/transmission	RDE2 Compliant	Gross vehicle weight, kg	Axle load limit, front/rear, kg	Trailer weight braked 12%¹/unbraked, kg	Gross train weight, kg	Unladen weight², kg	Payload³, kg
Electric Shuttle Life short wheelbase							
136PS 65 kWh Electric 1-Speed Automatic	N/A	3,290	TBC / TBC	2,000 / 750	5,290	2,510	780
218PS 65 kWh Electric 1-Speed Automatic	N/A	3,290	TBC / TBC	2,500 / 750	5,290	2,510	780
Electric Shuttle Life long wheelbase							
136PS 65 kWh Electric 1-Speed Automatic	N/A	3,350	TBC / TBC	2,000 / 750	5,350	2,556	794
218PS 65 kWh Electric 1-Speed Automatic	N/A	3,350	TBC / TBC	2,000 / 750	5,350	2,556	794
Electric Shuttle Style short wheelbase							
218PS 65 kWh Electric 1-Speed Automatic	N/A	3,290	TBC / TBC	2,000 / 750	5,290	2,514	776
286PS 65 kWh Electric 1-Speed Automatic	N/A	3,290	TBC / TBC	2,000 / 750	5,290	2,514	776
Electric Shuttle Style long wheelbase							
218PS 65 kWh Electric 1-Speed Automatic	N/A	3,350	TBC / TBC	2,000 / 750	5,350	2,561	789
286PS 65 kWh Electric 1-Speed Automatic	N/A	3,350	TBC / TBC	2,000 / 750	5,350	2,561	789

RDE2 refers to Real Driving Emissions Step 2.

Design	Interior	Transporter Shuttle Life	Transporter Shuttle Style	Connectivity	Paint	Technical information	Price list
						• • • • •	

<sup>1</sup> Maximum combination weight (vehicle plus trailer load) applies. Maximum gross vehicle weight will vary depending on a number of factors, including optional features, accessories fitted, engine selection and vehicle load. Maximum combination weight and, therefore, maximum gross trailer load is dependent on maximum gross vehicle weight and will vary. Please consult your authorised Volkswagen Van Centre for further information.

 $<sup>2\;</sup>$  Unladen weight includes approximately 90% fuel load and 75kg for driver.

<sup>3</sup> Payload = gross vehicle weight minus unladen weight. Quoted weights are for vehicles with standard specification. Unladen weight and payload may be influenced by trimline, factory options and Van Centre fitted accessories.







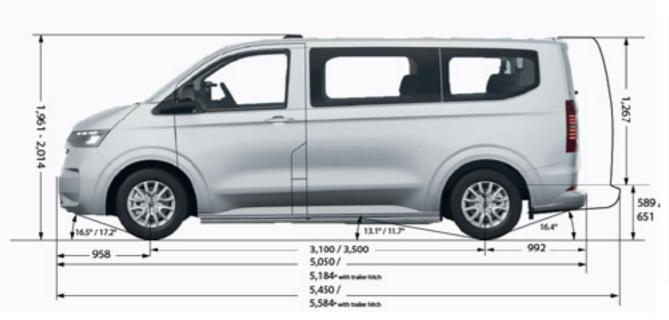






### **Dimensions**

		Shuttle Life / Style short wheelbase	Shuttle Life / Style long wheelbase
Wheelbase		3,100	3,500
Vehicle length		5,050	5,450
Passenger and load compartment length		2,622	3,022
	width	1,331	1,331
	width between wheel arches	1,392	1,392
	height	1,267	1,267
	floor area	TBC	TBC
Side sliding door	width	930	930
	height	1,260	1,260
Tailgate	height	1,276	1,276
Turning circle (wall to wall)		11.9m	13.0m





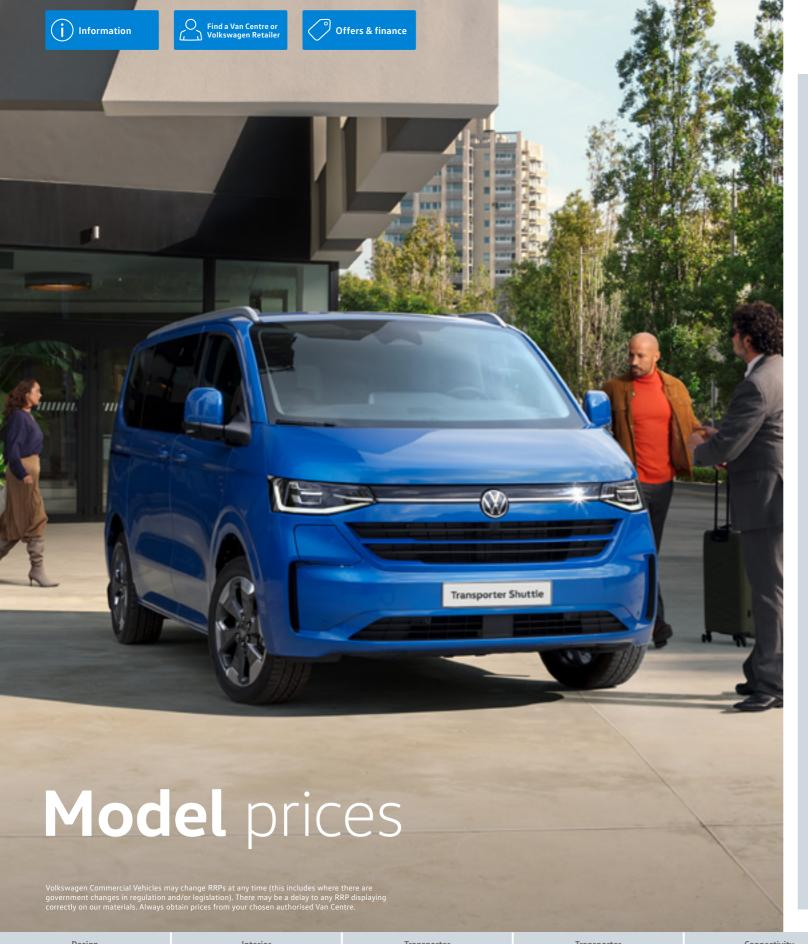
Please note: Vehicle drawings are not to scale. All dimensions in millimetres (mm), unless otherwise stated. The height measurements listed may vary by  $\pm$  50mm depending on model and equipment fitted.

Design	Interior	Transporter Shuttle Life	Transporter Shuttle Style	Connectivity	Paint	Technical information	Price list









### \*Manufacturer's on the road (OTR) package.

Delivery to Van Centre	£835.00
Number plates	£20.00
VAT	£171.00
First registration fee	£55.00
Road Fund Licence (12 Months)	£3,300.00
Basic OTR price (exc. VAT)	£4,210.00
Total OTR price (inc. VAT)	£4,381.00

#### \*Manufacturer's on the road (OTR) package BEV Models.

Delivery to Van Centre	£835.00
Number plates	£20.00
VAT	£171.00
First registration fee	£55.00
Road Fund Licence (12 Months)	£10.00
Basic OTR price (exc. VAT)	£920.00
Total OTR price (inc. VAT)	£1,091.00













Trimline	Engine/transmission	RDE2 Compliant	Fuel type	Combined CO <sub>2</sub> emissions g/km <sup>1</sup>	Basic exc. VAT	Total inc. VAT	Total RRP inc. OTR*2 exc. VAT	Total RRP inc. OTR*2 inc. VAT
Life short wheelbase								
Life short wheelbase	110DC 2 0 TDL4 Speed Manual	Yes	Diesel	194	£36,995.00	£44,394.00	£41,205.00	C/-0 77E 00
	110PS 2.0 TDI 6-Speed Manual				· · · · · · · · · · · · · · · · · · ·			£48,775.00
	150PS 2.0 TDI 8-Speed Automatic	Yes	Diesel	211	£40,295.00	£48,354.00	£44,505.00	£52,735.00
	170PS 2.0 TDI 8-Speed Automatic	Yes	Diesel	211	£41,195.00	£49,434.00	£45,405.00	£53,815.00
Life long wheelbase								
	150PS 2.0 TDI 8-Speed Automatic	Yes	Diesel	213	£41,145.00	£49,374.00	£45,355.00	£53,755.00
	170PS 2.0 TDI 8-Speed Automatic	Yes	Diesel	213	£42,045.00	£50,454.00	£46,255.00	£54,835.00
Style short wheelbase								
	150PS 2.0 TDI 8-Speed Automatic	Yes	Diesel	212	£42,295.00	£50,754.00	£46,505.00	£55,135.00
	170PS 2.0 TDI 8-Speed Automatic	Yes	Diesel	212	£43,195.00	£51,834.00	£47,405.00	£56,215.00
Style long wheelbase								
	150PS 2.0 TDI 8-Speed Automatic	Yes	Diesel	214	£43,145.00	£51,774.00	£47,355.00	£56,155.00
	170PS 2.0 TDI 8-Speed Automatic	Yes	Diesel	214	£44,045.00	£52,854.00	£48,255.00	£57,235.00

<sup>\*</sup> Please click here for more details on manufacturer's on the road (OTR) package.

Volkswagen Commercial Vehicles may change RRPs at any time (this includes where there are government changes in regulation and/or legislation). There may be a delay to any RRP displaying correctly on our materials. Always obtain prices from your chosen authorised Van Centre.



Paint













### Model prices (continued)

Trimline	Engine/transmission	RDE2 Compliant	Fuel type	Combined CO <sub>2</sub> emissions g/km <sup>1</sup>	Basic exc. VAT		Total RRP inc. OTR* 2 exc. VAT	Total RRP inc. OTR*2 inc. VAT
Life short wheelbase								
	136PS 65 kWh Electric 1-Speed Automatic	N/A	Electric	0	£45,865.00	£55,038.00	£46,785.00	£56,129.00
	218PS 65 kWh Electric 1-Speed Automatic	N/A	Electric	0	£49,555.00	£59,466.00	£50,475.00	£60,557.00
Life long wheelbase								
	136PS 65 kWh Electric 1-Speed Automatic	N/A	Electric	0	£46,715.00	£56,058.00	£47,635.00	£57,149.00
	218PS 65 kWh Electric 1-Speed Automatic	N/A	Electric	0	£50,405.00	£60,486.00	£51,325.00	£61,577.00
Style short wheelbase								
	218PS 65 kWh Electric 1-Speed Automatic	N/A	Electric	0	£51,555.00	£61,866.00	£52,475.00	£62,957.00
	286PS 65 kWh Electric 1-Speed Automatic	N/A	Electric	0	£54,370.00	£65,244.00	£55,290.00	£66,335.00
Style long wheelbase								
	218PS 65 kWh Electric 1-Speed Automatic	N/A	Electric	0	£52,405.00	£62,886.00	£53,325.00	£63,977.00
	286PS 65 kWh Electric 1-Speed Automatic	N/A	Electric	0	£55,220.00	£66,264.00	£56,140.00	£67,355.00

<sup>\*</sup> Please click here for more details on manufacturer's on the road (OTR) package.

Volkswagen Commercial Vehicles may change RRPs at any time (this includes where there are government changes in regulation and/or legislation). There may be a delay to any RRP displaying correctly on our materials. Always obtain prices from your chosen authorised Van Centre.















Style

### **Options** – Transporter Shuttle

Paint	PR Code	Basic exc. VAT	Total RRP inc. VAT	Basic exc. VAT	Total RRP inc. VAT
Solid. Dark Indigo Blue (7V7V), Intensive Red (9B9B), Clear White (2E2E), Stone Grey (W6W6).	As shown	0	0	0	0
Metallic. Graphite Dust (8B8B), Light Grey (H9H9), Warm Green (M7M7), Mid Blue (T5T5), Midnight Black (6P6P).	As shown	£650.00	£780.00	£650.00	£780.00
Exterior					
Exterior mirrors, power-adjustable, heated and power-folding with puddle lighting.	6XP	£125.00	£150.00	•	•
Roof rails.	3S1	£125.00	£150.00	£125.00	£150.00
3 folding roof rack system.	3S8	£490.00	£588.00	£490.00	£588.00
Power sliding doors on driver side and front passenger side. On Life trim with Keyless Access, with SAFELOCK (4F3) at no extra cost.	GZ5	£1,450.00	£1,740.00	-	-
Sliding doors on driver side and front passenger side, power latching.	GZ6	£380.00	£456.00	•	•
Bike carrier for up to 4 bikes on the tailgate.	NG7	£735.00	£882.00	£735.00	£882.00
Interior trims					
Interior trim 'Style'. Illuminated metal scuff plate in front (7M7), Illuminated metal scuff plate on sliding door (4ZC), Footwell lighting in cab (QQ3).	FM7	£380.00	£456.00	•	•
Seating					
Single drivers' seat and 2-seater front passenger bench.					
"Life" cab 3-seat package - heated. 6-way manually adjustable heated drivers seat (including 2-way manual lumbar support), with armrests for drivers seat. Heated dual passenger bench. Seat covers in 'Life' fabric. Diesel models only.	Z40	£750.00	£900.00	-	-
"Life" cab 3-seat package - heated. 6-way manually adjustable heated drivers seat (including 2-way manual lumbar support), with armrests for drivers seat. Heated dual passenger bench. Seat covers in 'Life' fabric. Diesel models only. Please note - this option removes the leatherette seating material if selected on Style trim.	Z40	-	-	£520.00	£624.00
"Life" cab 3-seat package - heated. 6-way manually adjustable heated drivers seat (including 2-way manual lumbar support), with armrests for drivers seat. Heated dual passenger bench. Seat covers in 'Life' fabric. Without trailer hitch and towing capacity (1D0). Electric models only.	Z40	£350.00	£420.00	-	-
"Life" cab 3-seat package - heated. 6-way manually adjustable heated drivers seat (including 2-way manual lumbar support), with armrests for drivers seat. Heated dual passenger bench. Seat covers in 'Life' fabric Without trailer hitch and towing capacity (1D0). Please note - this option removes the leatherette seating material if selected on Style trim. Electric models only.	Z40	-	-	£520.00	£624.00

• Standard - Not available O At no extra cost

Where additional equipment is required by chosen options, this will be at additional cost. See the relevant option for recommended pricing or consult your local authorised Van Centre. Some options may not be compatible with other options. To check the availability of your chosen options, please use our configurator or consult your local authorised Van Centre.

Volkswagen Commercial Vehicles may change RRPs at any time (this includes where there are government changes in regulation and/or legislation). There may be a delay to any RRP displaying correctly on our materials. Always obtain prices from your chosen authorised Van Centre.



Technical

Paint













Style

### **Options** – Transporter Shuttle (continued)

Seating (continued)	PR Code	Basic exc. VAT	Total RRP inc. VAT	Basic exc. VAT	Total RRP inc. VAT
"Life" cab 3-seat package - heated, with power lumbar support. 8-way manually adjustable heated drivers seat (including 4-way power lumbar support), with armrests for drivers seat. Heated dual passenger bench. Seat covers in 'Life' fabric. Diesel models only.	Z30	£1,000.00	£1,200.00	-	-
"Life" cab 3-seat package - heated, with power lumbar support. 8-way manually adjustable heated drivers seat (including 4-way power lumbar support), with armrests for drivers seat. Heated dual passenger bench. Seat covers in 'Life' fabric. Diesel models only. Please note - this option removes the leatherette seating material if selected on Style trim.	Z30	-	-	£720.00	£864.00
"Life" cab 3-seat package - heated, with power lumbar support. 8-way manually adjustable heated drivers seat (including 4-way power lumbar support), with armrests for drivers seat. Heated dual passenger bench. Seat covers in 'Life' fabric. Without trailer hitch and towing capacity (1D0). Electric models only.	Z30	£600.00	£720.00	-	-
"Life" cab 3-seat package - heated, with power lumbar support. 8-way manually adjustable heated drivers seat (including 4-way power lumbar support), with armrests for drivers seat. Heated dual passenger bench. Seat covers in 'Life' fabric. Without trailer hitch and towing capacity (1D0). Please note - this option removes the leatherette seating material if selected on Style trim. Electric models only.	Z30	-	-	£720.00	£864.00
2 single seat configurations - front.					
"Life" cab 2-seat package - heated. 6-way manually adjustable drivers seat and 6-way manually adjustable front passenger seat, including 2-way manual lumbar support for front seats, with armrests. Seat covers in 'Life' fabric. Diesel models only.	Z28	£410.00	£492.00	-	-
"Life" cab 2-seat package - heated. 6-way manually adjustable drivers seat and 6-way manually adjustable front passenger seat, including 2-way manual lumbar support for front seats, with armrests. Seat covers in 'Life' fabric. Electric models only.	Z28	•	•	-	-
"Life" cab 2-seat package - heated, with power lumbar support. 8-way manually adjustable heated drivers seat (including 4-way power lumbar support) and 6-way adjustable heated front passenger seat, with armrests. Seat covers in 'Life' fabric. Diesel models only.	Z25	£670.00	£804.00	-	-
"Life" cab 2-seat package - heated, with power lumbar support. 8-way manually adjustable heated drivers seat (including 4-way power lumbar support) and 6-way adjustable heated front passenger seat, with armrests. Seat covers in 'Life' fabric. Electric models only.	Z25	£250.00	£300.00	-	-
"Style" cab 2-seat package - heated, with AGR ergonomic seats. 10-way power adjustable heated driver seat (including 4-way power lumbar support) and 8-way power adjustable heated front passenger seat (including 2-way power lumbar support), with armrests - all to AGR standards. Seat covers in leatherette.	Z29	_	_	£960.00	£1,152.00

#### • Standard - Not available O At no extra cost

Where additional equipment is required by chosen options, this will be at additional cost. See the relevant option for recommended pricing or consult your local authorised Van Centre. Some options may not be compatible with other options. To check the availability of your chosen options, please use our configurator or consult your local authorised Van Centre.

Detailed information regarding tyre efficiency labelling and technical specifications on all potential tyre fitments can be found by visiting the Volkswagen Commercial Vehicles online car configurator at www.volkswagen-vans.co.uk/en/configurator.html

Volkswagen Commercial Vehicles may change RRPs at any time (this includes where there are government changes in regulation and/or legislation). There may be a delay to any RRP displaying correctly on our materials. Always obtain prices from your chosen authorised Van Centre.



Price list

Paint













Style

### **Options** – Transporter Shuttle (continued)

Wheels and tyres	PR Code	Basic exc. VAT	Total RRP inc. VAT	Basic exc. VAT	Total RRP inc. VAT
"16" "Montreal" alloy wheels in Grey Metallic. 6.5J x 16.	C1E	£60.00	£72.00	-	-
<b>17" "Le Mans" alloy wheels in Silver.</b> 6.5J x 17. Tyres 215/60 R17 C 109/107 T (HOS) - at no extra cost.	40M	£475.00	£570.00	•	•
<b>17" "Le Mans" alloy wheels in Glossy Black.</b> 6.5J x 17. Tyres 215/60 R17 C 109/107 T (H0S) - at no extra cost.	40P	£475.00	£570.00	-	-
17" "Le Mans" alloy wheels in Glossy Black. 6.5J x 17.	40P	-	-	£475.00	£570.00
17 "Monte Carlo" alloy wheels in Grey Metallic, diamond-turned surface. 6.5J x 17. Tyres 215/60 R17 C 109/107 T (HOS) - at no extra cost.	41H	£525.00	£630.00	-	-
17 "Monte Carlo" alloy wheels in Grey Metallic, diamond-turned surface. 6.5 J x 17.	41H	-	-	£50.00	£60.00
17 "Monte Carlo" alloy wheels in Black, diamond-turned surface. 6.5J x 17. Tyres 215/60 R17 C 109/107 T (HOS) - at no extra cost.	40Q	£525.00	£630.00	-	-
17 "Monte Carlo" alloy wheels in Black, diamond-turned surface. 6.5J x 17.	40Q	-	-	£50.00	£60.00
19" "Indianapolis" alloy wheels in Grey Metallic, diamond-turned surface. 7.5J x 19. Tyres 235/50 R19 C 111/109 T (80F) and Goodyear all-season tyres (VG8).	53P	-	_	£880.00	£1,056.00
19" "Indianapolis" alloy wheels in Black, diamond-turned surface. 7.5J x 19. Tyres 235/50 R19 C 111/109 T (80F) and Goodyear all-season tyres (VG8).	53N	-	-	£880.00	£1,056.00
Goodyear all-season tyres. Diesel models only.	VG8	£250.00	£300.00	£250.00	£300.00
Goodyear all-season tyres. Electric models only.	VG8	•	•	•	•
Temporary spare wheel 155 / 70 R17 with jack. Diesel models only.	1G4	£160.00	£192.00	£160.00	£192.00
Safety and security					
Keyless Access, with SAFELOCK.	4F3	£200.00	£240.00	•	•
Maximum speed limit 56mph (90 km/h).	7H3	£30.00	£35.00	£30.00	£35.00

7H2

7H1

UG6

US2

GE4

£30.00

£30.00

£50.00

£50.00

£200.00

£35.00

£35.00

£60.00

£60.00

£240.00

£30.00

£30.00

£50.00

£50.00

£200.00

£35.00

£35.00

£60.00

£60.00

£240.00

**Idle speed increase.** Diesel models only.

Safety lock cylinder instead of standard cylinder for drivers door.


Predictive acceleration limiter.

Maximum speed limit 62mph (100 km/h).

Where additional equipment is required by chosen options, this will be at additional cost. See the relevant option for recommended pricing or consult your local authorised Van Centre. Some options may not be compatible with other options. To check the availability of your chosen options, please use our configurator or consult your local authorised Van Centre.

Maximum speed limit 70 mph (112 km/h). Not available on electric models with 136PS power output.

Volkswagen Commercial Vehicles may change RRPs at any time (this includes where there are government changes in regulation and/or legislation). There may be a delay to any RRP displaying correctly on our materials. Always obtain prices from your chosen authorised Van Centre.



<sup>•</sup> Standard - Not available O At no extra cost













Style

### **Options** – Transporter Shuttle (continued)

			Life		Style
Audio and communications	PR Code	Basic exc. VAT	Total RRP inc. VAT	Basic exc. VAT	Total RRP inc. VAT
Navigation system. Volkswagen Connected services basic and navigation preperation (R29) - at no extra cost.	7Q1	£635.00	£762.00	£635.00	£762.00
Wireless mobile phone charging.	9IN	£125.00	£150.00	•	•
Harman Kardon sound system, 4 speakers in front, 1 center speaker, 4 in sliding door, 4 in C-pillar, 1 subwoofer.	9VX	-	-	£530.00	£636.00
Comfort and convenience					
Sunshades on side windows of sliding doors in 2nd row passenger compartment.	3Y4	£145.00	£174.00	•	•
Driver assistance					
Parking package Premium. Driver assistance Premium (GJ3), Rear view camera (in connection with lane change system) (KA1), Front and rear parking sensors with maneuver braking (7X7), Front Assist with pedestrian/cyclist monitoring, Front Cross Traffic Assist, extended oncoming vehicle braking when turning, with swerve support (8J2). Electromechanical brake booster (1AF), Exterior mirrors, power-adjustable, heated and power-folding, folding possible via vehicle key (6XP), Side Assist with maneuver braking and exit warning system (7Y4), Adaptive Cruise Control (ACC) (8T6), Dynamic Road Sign Display with wrong-way driver warning (QR9) - at no extra cost. For manual gearboxes.	P13	£900.00	£1,080.00	-	-
Parking package Premium. Driver assistance Premium (GJ3), Rear view camera (in connection with lane change system) (KA1), Front and rear parking sensors with maneuver braking (7X7), Front Assist with pedestrian/cyclist monitoring, Front Cross Traffic Assist, extended oncoming vehicle braking when turning, with swerve support (8J2). For electric models and automatic gearboxes.	P13	£1,070.00	£1,284.00	-	-
Parking package Premium. Driver assistance Premium (GJ3), Rear view camera (in connection with lane change system) (KA1), Front and rear parking sensors with maneuver braking (7X7), Front Assist with pedestrian/cyclist monitoring, Front Cross Traffic Assist, extended oncoming vehicle braking when turning, with swerve support (8J2). For electric models and automatic gearboxes.	P13	-	-	£945.00	£1,134.00

Standard - Not available O At no extra cost

Where additional equipment is required by chosen options, this will be at additional cost. See the relevant option for recommended pricing or consult your local authorised Van Centre. Some options may not be compatible with other options. To check the availability of your chosen options, please use our configurator or consult your local authorised Van Centre.

Volkswagen Commercial Vehicles may change RRPs at any time (this includes where there are government changes in regulation and/or legislation). There may be a delay to any RRP displaying correctly on our materials. Always obtain prices from your chosen authorised Van Centre.



Paint













Style

### Options – Transporter Shuttle (continued)

Driver assistance (continued)	PR Code	Basic exc. VAT	Total RRP inc. VAT	Basic exc. VAT	Total RRP inc. VAT
Parking package Premium Plus. Driver assistance Premium Plus (GJ7), Area view camera (in connection with lane change system) (KA6), Front and rear parking sensors with maneuver braking (7X7), Front Assist with pedestrian/cyclist monitoring, Front Cross Traffic Assist, extended oncoming vehicle braking when turning, with swerve support (8J2). Electromechanical brake booster (1AF), Exterior mirrors, power-adjustable, heated and power-folding, folding possible via vehicle key (6XP), Side Assist with maneuver braking and exit warning system (7Y4), Adaptive Cruise Control (ACC) (8T6), Dynamic Road Sign Display with wrong-way driver warning (QR9) - at no extra cost. For manual gearboxes.	P71	£1,080.00	£1,296.00	-	-
Parking package Premium Plus. Driver assistance Premium Plus (GJ7), Area view camera (in connection with lane change system) (KA6), Front and rear parking sensors with maneuver braking (7X7), Front Assist with pedestrian/cyclist monitoring, Front Cross Traffic Assist, extended oncoming vehicle braking when turning, with swerve support (8J2). Electromechanical brake booster (1AF), Exterior mirrors, power-adjustable, heated and power-folding, folding possible via vehicle key (6XP), Side Assist with maneuver braking and exit warning system (for automatic transmission only) (79D), Adaptive Cruise Control (ACC) and Stop & Go (8T7), Dynamic Road Sign Display with wrong-way driver warning (QR9) - at no extra cost. For electric models and automatic gearboxes.	P71	£1,250.00	£1,500.00	-	-
Parking package Premium Plus. Driver assistance Premium Plus (GJ7), Area view camera (in connection with lane change system) (KA6), Front and rear parking sensors with maneuver braking (7X7), Front Assist with pedestrian/cyclist monitoring, Front Cross Traffic Assist, extended oncoming vehicle braking when turning, with swerve support (8J2). Electromechanical brake booster (1AF), Side Assist with maneuver braking and exit warning system (for automatic transmission only) (79D), Adaptive Cruise Control (ACC) and Stop & Go (8T7), Dynamic Road Sign Display with wrong-way driver warning (QR9) - at no extra cost. For electric models and automatic gearboxes.	P71	-	_	£1,125.00	£1,350.00
Breakaway interior rearview mirror with digital display and dashcam function.	GL1	£1,085.00	£1,302.00	£1,085.00	£1,302.00
First aid kit with warning triangle and safety vest.	1T1	£30.00	£36.00	£30.00	£36.00
Lighting					
LED main headlamps, including LED daytime running light, with cornering light and poor weather light	8IY	£265.00	£318.00	-	-
IQ Light LED Matrix headlamps with coming home and leaving function. Advanced high-beam control Dynamic Light Assist (8G3) - at no extra cost.	8IV	£1,215.00	£1,458.00	•	•
LED rear lights with exclusive light signature	8SG	£90.00	£108.00	•	•
2 LED light units (surround lighting) in tailgate with additional switch on D-pillar	9E4	£65.00	£78.00	£65.00	£78.00

Connectivity

Paint

• Standard - Not available O At no extra cost

Interior

Where additional equipment is required by chosen options, this will be at additional cost. See the relevant option for recommended pricing or consult your local authorised Van Centre. Some options may not be compatible with other options. To check the availability of your chosen options, please use our configurator or consult your local authorised Van Centre.

Volkswagen Commercial Vehicles may change RRPs at any time (this includes where there are government changes in regulation and/or legislation). There may be a delay to any RRP displaying correctly on our materials. Always obtain prices from your chosen authorised Van Centre.

Shuttle Life



Technical

information

Shuttle Style













Style

### Options – Transporter Shuttle (continued)

					00,10
Body and chassis	PR Code	Basic exc. VAT	Total RRP inc. VAT	Basic exc. VAT	Total RRP inc. VAT
70L fuel tank. Diesel models only.	012	£40.00	£48.00	£40.00	£48.00
Towbar preparation.	1M5	£185.00	£222.00	£185.00	£222.00
Fixed trailer hitch.	1M3	£460.00	£552.00	£460.00	£552.00
Power-folding trailer hitch.	1M6	£800.00	£960.00	£800.00	£960.00
Manual diesel particulate filter (DPF) regeneration. Diesel models only.	9HC	£310.00	£372.00	£310.00	£372.00
AGM vehicle battery 80 Ah. Electric models only.	J1N	£90.00	£108.00	£90.00	£108.00
AGM vehicle battery 95 Ah.	JOB	£90.00	£108.00	£90.00	£108.00
Second battery (80 Ah, AGM).	8FB	£190.00	£228.00	£190.00	£228.00
Second battery (95 Ah, AGM). AGM vehicle battery 95 Ah (JOB) at no extra cost.	8FF	£375.00	£450.00	£375.00	£450.00
Rear wing doors.	3RE	£280.00	£336.00	£280.00	£336.00
Electric auxiliary heater. Diesel models only.	6CB	£270.00	£324.00	•	•

### Cab area

Floor mats in the front.	OTC	-	-	£30.00	£36.00
Rubber floor covering in cab and passenger/load compartment.	3ML	•	•	0	0
Glasses comp. in roof on driver side, roof grab handle on fr. passenger side, grab handle on B-pillar in pass. comp.	6X2	£12.50	£15.00	£12.50	£15.00
230-V converter with outlet on back of driver seat, 400W.	9Z1	£180.00	£216.00	£180.00	£216.00
230-V converter with outlet on back of driver seat, 400W and 2x 230-V outlets on D-pillar with total power output of 2.3kW. Electric models only.	9Z3	£1,185.00	£1,422.00	£1,185.00	£1,422.00
Grab handle on passenger side, A-pillar.	7C3	£17.00	£20.40	£17.00	£20.40
Heated leatherette-wrapped multi-function steering wheel. Diesel models only. On Life trim with any heated seating package at additional cost.	1XA	£235.00	£282.00	£235.00	£282.00
Heated leatherette-wrapped multi-function steering wheel. Electric models only.	1XA	£235.00	£282.00	•	•

Connectivity

Where additional equipment is required by chosen options, this will be at additional cost. See the relevant option for recommended pricing or consult your local authorised Van Centre. Some options may not be compatible with other options. To check the availability of your chosen options, please use our configurator or consult your local authorised Van Centre.

Volkswagen Commercial Vehicles may change RRPs at any time (this includes where there are government changes in regulation and/or legislation). There may be a delay to any RRP displaying correctly on our materials. Always obtain prices from your chosen authorised Van Centre.



<sup>•</sup> Standard - Not available O At no extra cost













Style

### **Options** – Transporter Shuttle (continued)

			Life		Style
Cab area (continued)	PR Code	Basic exc. VAT	Total RRP inc. VAT	Basic exc. VAT	Total RRP inc. VAT
Wide centre console with cup holder and compartment for mobile phone.	3D2	£155.00	£186.00	£155.00	£186.00
AMPS mounting points in cab centre console.	IA1	£15.00	£18.00	£15.00	£18.00
Illuminated glove compartment with lockable lid.	4Z2	£25.00	£30.00	£25.00	£30.00
Large overhead console with 1-DIN slot, e.g. for tachograph.	7N3	£60.00	£72.00	£60.00	£72.00
Digital tachograph.	9NH	£585.00	£702.00	£585.00	£702.00
4 tie-downs for securing goods in the passenger / load compartment.	6B2	£20.00	£24.00	£20.00	£24.00
Heating and ventilation					
Air conditioning system in cab (2-zone automatic control, with rear control). For diesel engines with Electric auxiliary heater (6CB) at additional cost.	KC2	£520.00	£624.00	-	-
3-zone automatic air-conditioning system. For diesel engines with Electric auxiliary heater (6CB) at additional cost.	KH7	£890.00	£1,068.00	•	•
Windows					
Panoramic glass sunroof, closed.	3FG	£850.00	£1,020.00	£850.00	£1,020.00
Heated and laminated safety glass windshield, with heat-reflecting glass.	4GW	£200.00	£240.00	•	•
Privacy glass in rear side windows and rear window.	QL5	£230.00	£276.00	•	•
Vent window in passenger compartment front left + 4EU Vent window in passenger compartment front right. Vent window in passenger compartment front right (4EU) - at no extra cost.	4DU	£240.00	£288.00	£240.00	£288.00
Charging accessories					
Mode 3 charging cable, type 2, 3-phase, 32A, cable length 10m. Electric models only.	70D	£70.00	£84.00	£70.00	£84.00
Mode 3 charging cable, type 2, 3-phase, 32A, cable length 10m, with storage bag. Electric models only.	71B	£90.00	£108.00	£90.00	£108.00

<sup>•</sup> Standard - Not available O At no extra cost

Where additional equipment is required by chosen options, this will be at additional cost. See the relevant option for recommended pricing or consult your local authorised Van Centre. Some options may not be compatible with other options. To check the availability of your chosen options, please use our configurator or consult your local authorised Van Centre.

Volkswagen Commercial Vehicles may change RRPs at any time (this includes where there are government changes in regulation and/or legislation). There may be a delay to any RRP displaying correctly on our materials. Always obtain prices from your chosen authorised Van Centre.



Paint

information

## The New Transporter Shuttle

This price list supersedes all previous publications. Issue: 19 June 2025 www.volkswagen-vans.co.uk

Please note: Screen technology does not allow exact reproduction of the paint and upholstery colours. Some of the vehicles shown are European specification and may be fitted with optional equipment or accessories that are available at extra cost, or do not reflect current specification. All data and specifications are in accordance with information available at the time of publication and are subject to change without notice. Vehicles not currently in UK stock and customer order vehicles may take a number of weeks for delivery. Certain combinations of vehicle specifications and factory-fitted options are not compatible and therefore all orders received are subject to confirmation. Models, factory fitted-options and paint and upholstery options are subject to availability. Please check details and availability with an authorised Volkswagen Van Centre at the time of ordering.